

INSTALLATION AND MAINTENANCE MANUAL FOR LIGHT FITTING

INV320LED



Carefully read the instructions before mounting the light fitting.



TABLE OF CONTENTS:

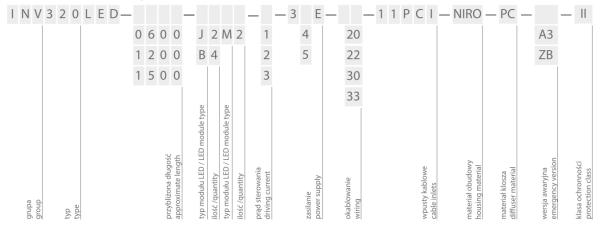
1.	GENERAL INFORMATION	. 3
2.	TECHNICAL INFORMATION	. 3
3.	PHOTOMETRICAL DATA	. 4
4.	CONSTRUCTION DESCRIPTION	
5.	PRELIMINARIES	. 5
6.	LIGHT FITTING MOUNTING	. 5
7.	ELECTRICAL CONNECTION	
8.	CONDITIONS OF SAFETY USE	. 6
9.	LIGHT FITTING MAINTENANCE AND SERVICING	
10.	PARTS EXCHANGE	. 7
11.		
12.		
13.	TRANSPORT AND CONDITIONS OF STORAGE	. 7
14.	DISPOSAL OF WASTE EQUIPMENT	. 7
15.	WARRANTY	. 7



1. GENERAL INFORMATION

Dustproof and waterproof light fitting for installation indoors and outdoors. Designed for use in tunnels, underpasses and any areas exposed to acts of vandalism.

DOSTĘPNE KONFIGURACJE | AVAILABLE OPTIONS

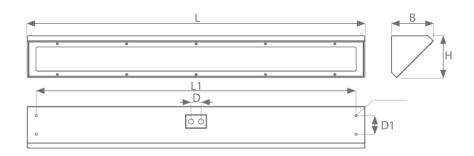


LED module risk group RG=1

2. TECHNICAL INFORMATION

Туре	Power	Electrical unit	IP	Protection class	Power factor	Ambient temp.	
INV320LED-0600-J2-1	18,8 W	230V					
INV320LED-0600-J2-3	27,2 W						
INV320LED-0600-B2-1	36,6 W						
INV320LED-0600-B2-2	42,1 W						
INV320LED-1200-J4-1	36,6 W		C.F.	5 II lub I (optional)	≥0,95	-30 do +45°C	
INV320LED-1200-J4-2	42,1 W	0,50,60Hz	65				
INV320LED-1200-J4-3	53,5 W						
INV320LED-1200-B4-1	72,1 W						
INV320LED-1500-J4M2-1	45,4 W						
INV320LED-1500-J4M2-2	55,9 W					-30 do +40°C	





TYPE	L	L1	В	Н	D	D1
INV320LED-0600	760	652				
INV320LED-1200	1370	1290	170	170	40	75
INV320LED-1500	1670	1590				

3. PHOTOMETRICAL DATA

Туре	Luminous flux	Efficiency	Colour temperature	CRI	Lifetime
INV320LED-0600-J2-1	2103 lm	112 lm/W		>80	>50000 h
INV320LED-0600-J2-3	2933 lm	108 lm/W			
INV320LED-0600-B2-1	4281 lm	117 lm/W	40001/		
INV320LED-0600-B2-2	4836 lm	115 lm/W			
INV320LED-1200-J4-1	4173 lm	104 lm/W			
INV320LED-1200-J4-2	4715 lm	112 lm/W	4000K		
INV320LED-1200-J4-3	5755 lm	108 lm/W			
INV320LED-1200-B4-1	8721 lm	121 lm/W			
INV320LED-1500-J4M2-1	5259 lm	116 lm/W			
INV320LED-1500-J4M2-2	6142 lm	110 lm/W			

Lifetime of a LED modules: L₇₀B₁₀

4. CONSTRUCTION DESCRIPTION


Housing is made of stainless steel. Diffuser is made of polycarbonate. Mounting tray is made of powder painted galvanized steel.



5. PRELIMINARIES

CONDITIONS OF SAFETY RULES

- Carefully read all the information included in the manual before mounting the light fitting
- General safety must be applied.
- Failure to comply with rules of the installation and use can lead to personal injury or property loses. Company ATM Lighting sp. z o.o. takes no responsibility in such cases.
- Failure to comply with rules included in manual results with void of the manufacturer warranty.



6. LIGHT FITTING MOUNTING

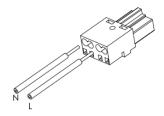
Light fitting is designed for direct installation on ceiling or wall.

7. ELECTRICAL CONNECTION

To connect power supply:

- enter the power cable to the housing through the cable,
- carefully unisolate the cables cores (8-10mm), and put it into the connector according to marking inside the light fitting,
- put the admission cable through the cable inlet and connect it with the socket;
- tight the power cable in the strain relief and then connect plug and socket;
- check the effectiveness of grounding (only in case of light fittings made in I protection class).

Power connection:



Remarks:

• If cable entries are made from rubber to put cable into housing it is necessary to carefully made a hole in cable gland. The diameter of the hold need to provide a tight fit of the gland membrane with power cable.



Use one wrench to tighten the sealing nut, while using the second wrench to block gland body
against rotation, otherwise damage of the sealing can be caused and therefore sealing level
will be decreased.

8. CONDITIONS OF SAFETY USE

- Every light fitting has to have rating plates with rating data on it. Each light fitting must have this "Installation and maintenance manual", which must be kept by user until the end of exploitation.
- · Light fittings are designed for fixed installations only.
- Using light fitting outside the designated operating temperature range is unacceptable and will decrease a lifetime of light fitting and/or damage it. It will also cause a loss of warranty.
- Each light fitting must have a warning sign: "do not open under voltage" on it.
- Admission cables must have 2-wires and diameter 6-12mm.
- Use power wires with cross section 0,5-1,8mm².
- Maximum cross current I=16A.
- The diffuser is made of polycarbonate, so it mustn't be exposed on chemical substances which
 may destroy it, especially: oil, acetone, chloride, ethyl, ether. In case of doubts with substances
 are in work place of light fitting, which can damage the product, the action of fixing should be
 taken.



Do not stare into working light source.



Risk of electrical shock.

9. LIGHT FITTING MAINTENANCE AND SERVICING

REMARK: during the servicing and maintenance touching of LED are prohibited, because it will decrease the lifetime of light fitting and cause the loss of manufacturer's warranty.

INSPECTION: at least once a month. Inspection is made without opening the light fitting. User must check admission cables condition (insulation damage, cracks, burns etc.). Cables must not have any acute bends. Outside parts of the light fitting must be checked. No cracks or corrosion signs may occur. Bolts used to mount light fitting should be properly tightened, washers mustn't be cracked. Cleanliness of outer surfaces and light fittings surroundings must be checked. Light fittings may not be soiled by paint or grease. Do not allow for dust (dirt) deposition on the light fitting. The readability of rating and warning plates must be checked. Abnormalities found must be fixed.

SERVICE AND MAINTENANCE: at least once a year. Service and maintenance must be made with power supply turned off. User must make inspection steps first. After opening the metal parts painting, condition of inner wiring and its mounting, insulating materials, cable glands gaskets, terminals. Abnormalities found must be fixed. Rating and warning plates must be cleaned. Surfaces of insulating materials and covers must be clean.

VERIFICATION OF TECHNICAL CONDITION: at least once for 2 years. Power supply must be switched off. Light fitting must be uninstalled. Besides all the examination from inspection, service and



maintenance paragraphs electrical examination from the inspection, service and maintenance paragraphs electrical examination must be also made: light fitting current consumption, insulation examination, protective earthing condition. Special attention must be paid to insulating parts condition. No crack or burns may occur.

CLEANING: do not allow for dust (dirt) deposition on the light fitting. Cleaning must be proceeded without use of chemical. Cleaning must be proceeded with use of compressed air and soft cleaning cloth or soft brush. If necessary use water and/or neutral detergent, however without any chemicals, which can damage any part of the light fitting.

10. PARTS EXCHANGE

All of parts considered as a spare parts must be ordered at manufacturer of light fitting.

11. REPAIRING

All repairs (excluding lamps exchange) may be made only by manufacturer or authorized repair workshops.

12. LAMP SOURCE EXCHANGE

Lamps exchange may be made only by specially trained personnel using the original components provided by ATM Lighting sp. z o.o.

13. TRANSPORT AND CONDITIONS OF STORAGE

During transportation light fittings shouldn't be exposed to precipitation or mechanical shock.

Light fittings may be storage only in sheltered warehouses, within +5°C to +35°C temperature range, and relative humidity lower than 75%. No corrosion causing vapors or gases should be present.

14. DISPOSAL OF WASTE EQUIPMENT

User must obey relevant rules and regulations about disposal of wasted equipment valid in their country.

15. WARRANTY

- It is forbidden to use damaged or malfunctioned light fitting.
- It is required to disconnect power supply from the light fitting before any maintenance work.
- All specific information can be found in document "General terms and conditions warranty ATM Lighting sp. z o.o." available at the website www.atmlighting.pl/en/



ADDRESS:

ATM Lighting sp. z o.o.
ul. Budowlanych 31 80-298 Gdańsk
tel: +48 58 347 51 07 fax: +48 58 347 51 08
office@atmlighting.pl